

Twist Hand Sanitizer Instructions





1) Attach base to round pole with bolt from below.



2) Tighten with included Allen wrench.



3) Once secure, place base upright.



4) Secure drip tray between 2nd round pole & square pole.



5) Hand tighten until firmly secure.



7) Screw in as shown.




6) Now, screw round poles into each other.



8) Stand is now assembled.



9) Open dispenser by inserting key and pushing down.



10) Open cap and poor sanitizing liquid in.