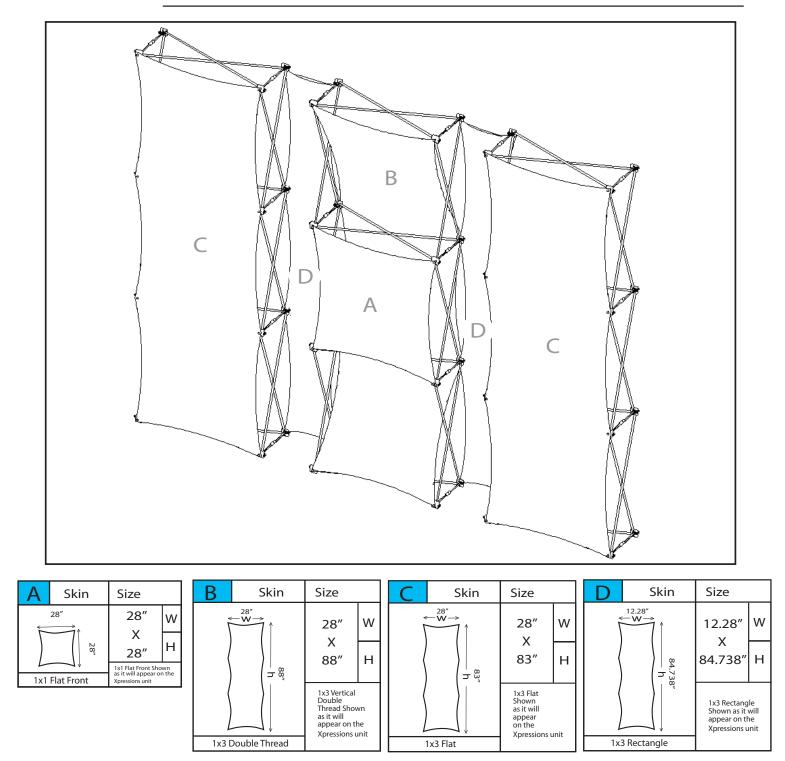
#### xpressions (;)) NEX

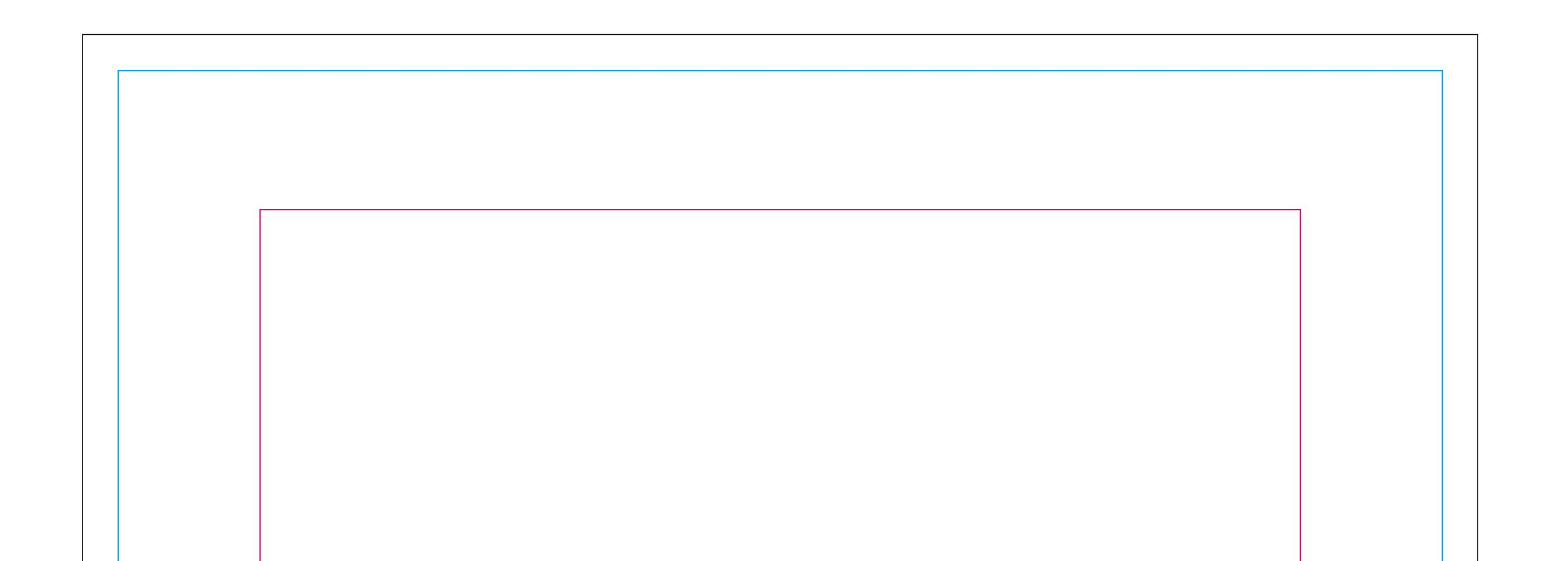
#### XPR\_CONNEX10X10\_KIT\_D



It is recommended that all text and borders be 2" from the finish size

Focus Area Key focus area is always 3"-5" inside edge of all four sides on all skin styles and sizes see xpressions-snap.com for details

©2004/Patent Pending




### 1x1 Flat Front (Template at full size)

#### **IMPORTANT ART REQUIREMENTS AND UPLOAD INSTRUCTIONS:**


Please review our graphic requirements before preparing your layouts. Files that do not meet our requirements will be rejected. Click link... http://www.american-image.com/trade-show-displays/submit.shtml

Print Size: 29.5"w x 29.5"h Final Size: 28"w x 28"h X-FACTOR (Live Area) Shown: 3" in on all sides

**X-FACTOR**: 3-5" in on all sides. 3" in allows for moderate amount of distortion, while 5" eliminates distortion almost altogether. If NO distortion is the desired result, please contact your Graphic Support Representative. Consult http://www.visproducts.com for comprehensive file prep and set up guides.



# 1x3 Double Thread (Template at full size)




#### **IMPORTANT ART REQUIREMENTS AND UPLOAD INSTRUCTIONS:**


Please review our graphic requirements before preparing your layouts. Files that do not meet our requirements will be rejected. Click link... http://www.american-image.com/trade-show-displays/submit.shtml

Print Size: 29.5"w x 89.5"h Final Size: 28"w x 88"h X-FACTOR (Live Area) Shown: 3" in on all sides

X-FACTOR: 3-5" in on all sides. 3" in allows for moderate amount of distortion, while 5" eliminates distortion almost altogether. If NO distortion is the desired result, please contact your Graphic Support Representative. Consult http://www.visproducts.com for comprehensive file prep and set up guides.



## 1x3 Flat (Template at full size)




### **IMPORTANT ART REQUIREMENTS AND UPLOAD INSTRUCTIONS:**


Please review our graphic requirements before preparing your layouts. Files that do not meet our requirements will be rejected. Click link... http://www.american-image.com/trade-show-displays/submit.shtml

Print Size: 29.5"w x 84.5"h Final Size: 28"w x 83"h X-FACTOR (Live Area) Shown: 3" in on all sides

X-FACTOR: 3-5" in on all sides. 3" in allows for moderate amount of distortion, while 5" eliminates distortion almost altogether. If NO distortion is the desired result, please contact your Graphic Support Representative. Consult http://www.visproducts.com for comprehensive file prep and set up guides.



XSnap Connex 1x3 Rectangle (Template at full size)



### Print Size With Bleed: 14.655"w x 87.113"h Trim Size: 13.655"w x 86.113"h Final Size: 12.28"w x 84.738"h

#### **IMPORTANT ART REQUIREMENTS AND UPLOAD INSTRUCTIONS:**

Please review our graphic requirements before preparing your layouts. Files that do not meet our requirements will be rejected. Click link... http://www.american-image.com/trade-show-displays/submit.shtml