

EASY ST display details & setup instructions



# easy st K53

## K53

Easy ST is a collection of lightweight, portable fabric panel 10' and 20' exhibit booths. Easy ST systems combine various design options and make assembly and packing quick and easy.



## features and benefits:

- Velcro and push-pin-friendly fabric panels in your choice of 18 colors
- Counter tops available in four finishes
- Each panel is numbered for easy assembly
- Comes with 18 5' gently curved fabric panels, 8 fabric panels, 8 half-size fabric panels, 2 graphic header, 6-60 watt rear lights for graphic headers, 7 MCW42 cases, and 2 KCO4 counters
- One year limited warranty against all manufacturers defects

## dimensions:

Hardware

Assembled unit: 238"w x 92"h x 65"d 6045mm(w) x 2337mm(h) x 1651mm(d)

Approximate weight: 645 lbs/ 293 kg

Backwall counter: KCO4 22"w x 40"h x 34"d

559mm(w) x 1016mm(h) x 864mm(d)

Approximate weight: 65 lbs/ 29 kg

Shipping

**Shipping dimensions:** with 7 MCW42 cases each case - 50"(I) x 29"(w) x 12"(h) 1270mm(I) x 737mm(w) x 305mm(h)

**Approximate shipping weight:** (entire kit) 799 lbs/ 362 kg

## Graphic

**Graphic header:** 66.4"w x 11.81"h 1687mm(w) x 300mm(h)

## Fabric color options

Regal - smooth textured fabric









































# additional information:

**Graphic header materials:** 

UV printed on rollable 22mil PVC

Lights included:

6 60 watt L-LH double bulb fixture

## Thermoform finish options



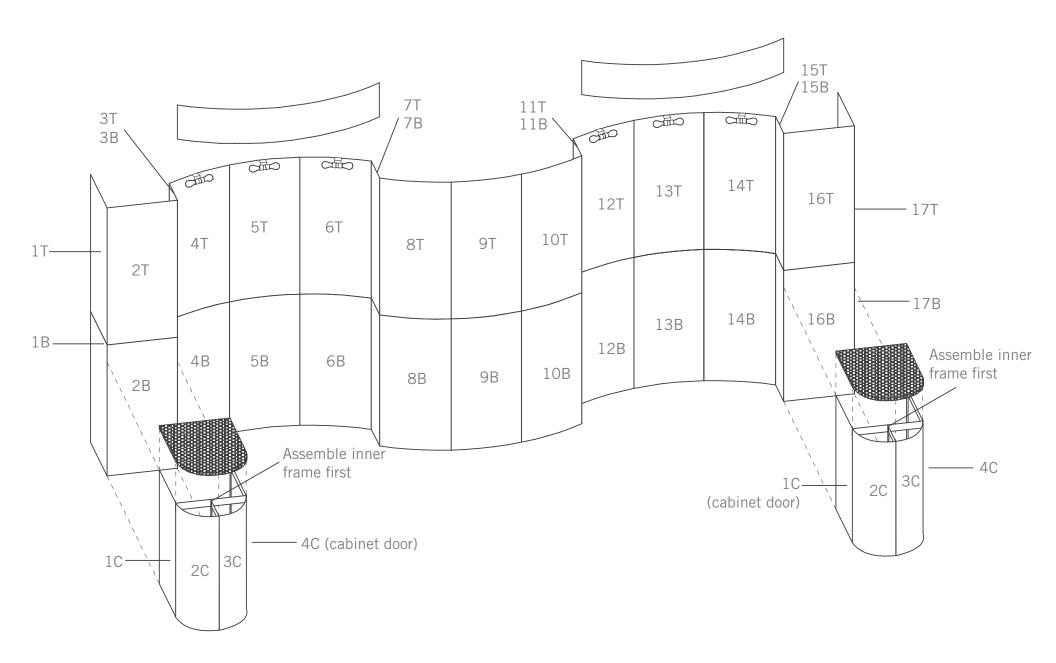




Mahogany

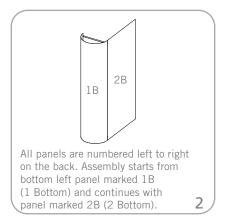
nimlok)

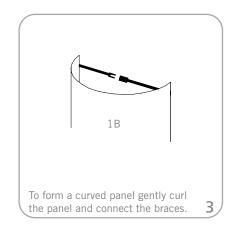
easy st

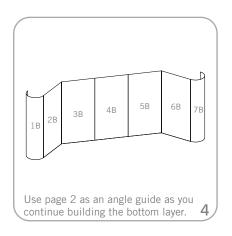


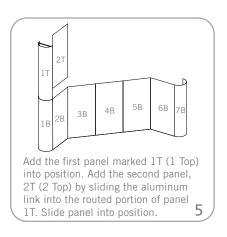
# Set-up

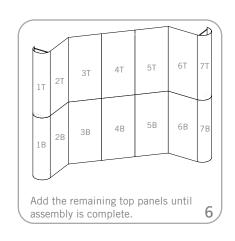









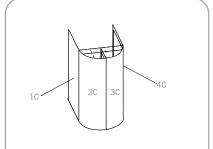








To assemble the header, attach the separate pieces together with the sliding connectors top and bottom and tighten the thumbscrews. The hinged connectors on the sides of the header hook over the panels as shown on page 2.



To assemble the counter start with the left panel working towards the right until all counter panels have been connected.

