

EASY ST display details & setup instructions



easy st K39

K39

Easy ST is a collection of lightweight, portable fabric panel 10' and 20' exhibit booths. Easy ST systems combine various design options and make assembly and packing quick and easy.



features and benefits:

- Velcro and push-pin-friendly fabric panels in your choice of 18 colors
- Each panel is numbered for easy assembly
- Comes with 4 fabric panels, 2 curved fabric panels, 1 graphic header, 2-75 watt rear lights for graphic headers, 1 MCW42 cases, and 1 header bag
- One year limited warranty against all manufacturers defects

dimensions:

Hardware

Shipping

80 lbs/ 36 kg

Assembled unit: 100"w x 47"h x 19"d 2540mm(w) x 1194mm(h) x 483mm(d)

Shipping dimensions: with 1 MCW42 cases

1270mm(l) x 737mm(w) x 305mm(h)

Approximate shipping weight: (entire kit)

Approximate weight: 58 lbs/ 26 kg

Graphic header: 36.81"w x 11.81"h 935mm(w) x 300mm(h)

Fabric color options

Regal - smooth textured fabric













Premier - ribbed textured fabric





R30 Maroon R11 Electric Red R02 Steel

















additional information:

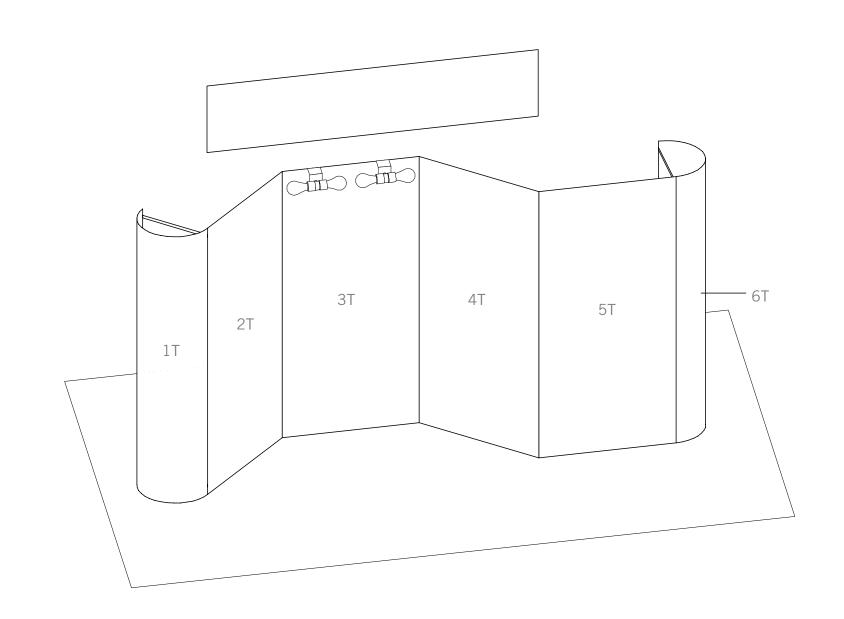
Graphic header materials:

50"(I) x 29"(w) x 12"(h)

UV printed vinyl on 3mm milk plex

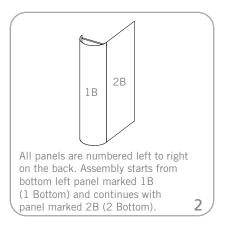
Lights included:

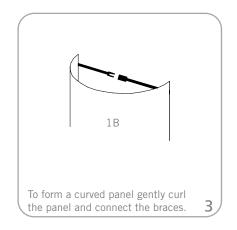
2 YLD 75 watt double bulb fixtures

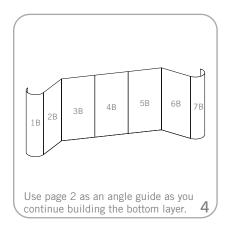


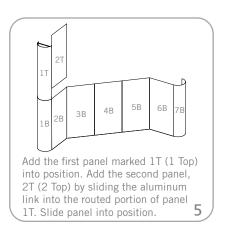
Set-up

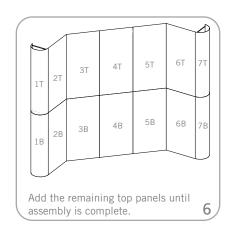


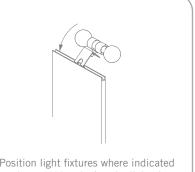




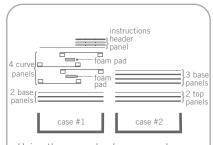












Using the example above, repack your exhibit. NOTES: Always use cardboard sheets between panels. Always pack panels fabric to fabric or back to back.

Position light fixtures where indicated on the panel by placing the lights into the channel and lower down.

To assemble the header, attach the separate pieces together with the sliding connectors top and bottom and tighten the thumbscrews. The hinged connectors on the sides of the header hook over the