

EASY ST display details & setup instructions



easy st K30

K30

Easy ST is a collection of lightweight, portable fabric panel 10' and 20' exhibit booths. Easy ST systems combine various design options and make assembly and packing quick and easy.



features and benefits:

- Velcro and push-pin-friendly fabric panels in your choice of 18 colors
- Each panel is numbered for easy assembly
- Comes with 20 fabric panels, 6 curved fabric panels, 2 graphic header, 6-75 watt rear lights for graphic headers, 4 MCW42 cases, and 2 header bags
- One year limited warranty against all manufacturers defects

dimensions:

Hardware

Shipping

Assembled unit: 228"w x 92"h x 19"d 5791mm(w) x 2337mm(h) x 483mm(d)

Approximate weight: 263 lbs/ 119 kg

Shipping dimensions: with 4 MCW42 cases each case - 50"(I) x 29"(w) x 12"(h) 1270mm(l) x 737mm(w) x 305mm(h)

Approximate shipping weight: (entire kit)

Graphic

Graphic header: 75"w x 11.81"h 1905mm(w) x 300mm(h)

Fabric color options

Regal - smooth textured fabric













Premier - ribbed textured fabric























RO3 Charcoal





additional information:

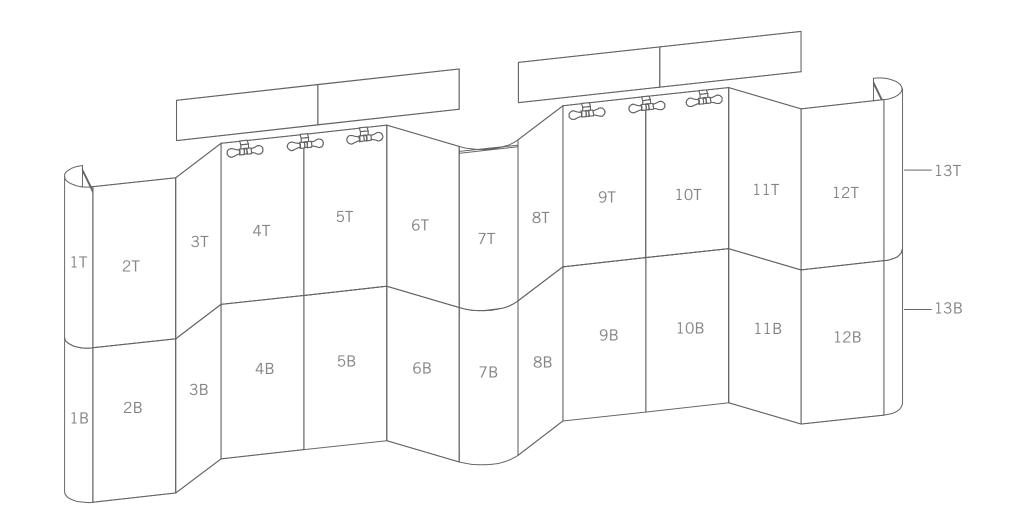
Graphic header materials:

UV printed vinyl on 3mm milk plex

Lights included:

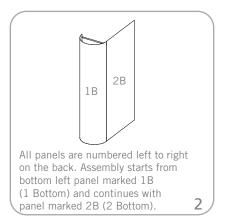
351 lbs/ 159 kg

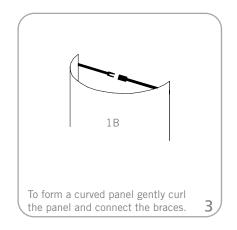
6 YLD 75 watt double bulb fixtures

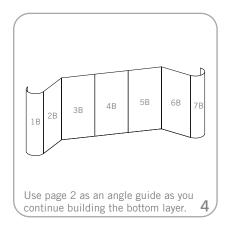


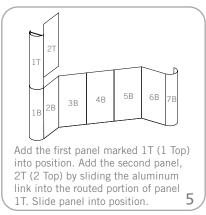
Set-up

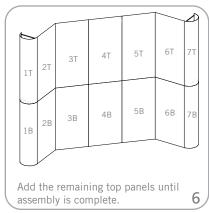


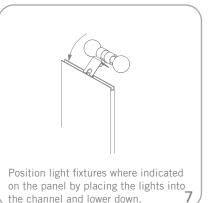


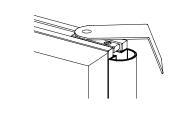




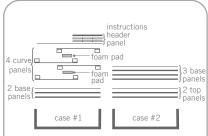








To assemble the header, attach the separate pieces together with the sliding connectors top and bottom and tighten the thumbscrews. The hinged connectors on the sides of the header hook over the panels as shown on page 2.



Using the example above, repack your exhibit. NOTES: Always use cardboard sheets between panels. Always pack panels fabric to fabric or back to back.

